Knowledge-based query expansion to support scenario-specific retrieval of medical free text

Zhenyu Liu · Wesley W. Chu

Received: 1 February 2006 / Accepted: 30 October 2006 / Published online: 17 January 2007 © Springer Science + Business Media, LLC 2007

Abstract In retrieving medical free text, users are often interested in answers pertinent to certain scenarios that correspond to common tasks performed in medical practice, e.g., treatment or diagnosis of a disease. A major challenge in handling such queries is that scenario terms in the query (e.g., treatment) are often too general to match specialized terms in relevant documents (e.g., chemotherapy). In this paper, we propose a knowledge-based query expansion method that exploits the UMLS knowledge source to append the original query with additional terms that are specifically relevant to the query's scenario(s). We compared the proposed method with traditional statistical expansion that expands terms which are statistically correlated but not necessarily scenario specific. Our study on two standard testbeds shows that the knowledge-based method, by providing scenario-specific expansion, yields notable improvements over the statistical method in terms of average precision-recall. On the OHSUMED testbed, for example, the improvement is more than 5% averaging over all scenario-specific queries studied and about 10% for queries that mention certain scenarios, such as treatment of a disease and differential diagnosis of a symptom/disease.

Keywords Medical information retrieval · Scenario-specific information retrieval · Knowledge-based information retrieval · Query expansion · Knowledge-based systems

1 Introduction

In recent years, there has been a phenomenal growth of online medical document collections. Collections such as PubMed¹ and MedlinePlus² provide comprehensive coverage of medical

Z. Liu (🖂) · W. W. Chu

Department of Computer Science, UCLA, Los Angeles, CA 90024, USA e-mail: vicliu@cs.ucla.edu

literature and teaching materials. In searching these collections, it is desirable to retrieve only those documents pertaining to a specific medical "scenario," where a scenario is defined as a frequently-reappearing medical task. For example, in treating a lung cancer patient, a physician may pose the query lung cancer treatment in order to find the latest treatment techniques for this disease. Here, treatment is the medical task that marks the scenario for this query. Recent studies (Ely et al., 1999, 2000; Haynes et al., 1990; Hersh et al., 1996; Wilczynski et al., 2001) reveal that in clinical practice, as many as 60% of physicians' queries center on a limited number of scenarios, e.g., treatment, diagnosis, etiology, etc. While the contextual information in such queries (e.g., the particular disease of a patient such as lung cancer, the age group of that patient, etc.) varies from case to case, the set of frequently-asked medical scenarios remains unchanged. Retrieving documents that are specifically related to the query's scenario is referred to as *scenario-specific retrieval*.

Scenario-specific retrieval is not adequately addressed by traditional text retrieval systems (e.g., SMART (Salton and McGill, 1983) or INQUIRY (Callan et al., 1992)). Such systems suffer from the fundamental problem of *query-document mismatch* (Efthimiadis, 1996) when handling scenario-specific queries. Scenario terms in these queries are represented using general terms, e.g., the term treatment in the query lung cancer treatment. On the contrary, in full-text medical documents, more specialized terms such as lung excision or chemotherapy are used to express the same topic. Such mismatch of terms leads to poor retrieval performance (Tse and Soergel, 2003; Zeng et al., 2002).

There has been a substantial amount of research on *query expansion* (Buckley et al., 1994, 1995; Jing and Croft, 1994; Mitra et al., 1998; Qiu and Frei, 1993; Robertson et al., 1994; Srinivasan, 1996; Xu and Croft, 1996) that ameliorates the query–document mismatch problem. However, such techniques also have difficulties handling scenario-specific queries. Query expansion appends the original query with specialized terms that have a statistical cooccurrence relationship with original query terms in medical literature. Although appending such specialized terms makes the expanded query a better match with relevant documents, the expansion is not scenario-specific. For example, in handling the query lung cancer treatment, existing query expansion techniques will append not only terms such as lung excision or chemotherapy that are relevant to the treatment scenario, but also irrelevant terms like smoking and lymph node, simply because the latter terms cooccur with lung cancer in medical literature. Appending non-scenario-specific terms leads to the retrieval of documents that are irrelevant to the original query's scenario, diverging from our goal of scenario-specific retrieval.

In the domain of medical text retrieval, researchers have proposed to exploit the Unified Medical Language System (UMLS), a full-fledged knowledge source in the medical domain, to expand the original query with related terms and to improve retrieval performance. Current approaches either explore the synonym relationships defined in UMLS and expand synonyms of the original query terms (Aronson and Rindflesch, 1997; Guo et al., 2004; Plovnick and Zeng, 2004) or explore the hypernym/hyponym relationships and expand terms that have wider/narrower meaning than the original query terms (Hersh et al., 2000). Extensive evaluation of these approaches has been performed on standard testbeds such as OHSUMED (Aronson and Rindflesch, 1997; Hersh et al., 2000) and the TREC Genomics ad hoc topics (Guo et al., 2004). However, no study has consistently produced significant differences in retrieval effectiveness before and after expansion. Particularly, we note that when handling scenario-specific queries, such solutions still generally suffer from the query-document mismatch problem. For example, the synonyms, hypernyms, or hyponyms for all the terms in query lung cancer treatment, as defined by the knowledge $\bigotimes Springer$ source, are lung carcinoma, cancer, therapy, medical procedure, etc. With such terms expanded, the query will still have difficulty matching documents that extensively use specialized terms such as chemotherapy and lung excision.

In this paper, we propose a *knowledge-based query expansion* technique to support *scenario-specific* retrieval. Our technique exploits domain knowledge to restrict query expansion to scenario-specific terms and yields better retrieval performance than that of traditional query expansion approaches. The following are challenges in developing such a knowledge-based technique:

- Using domain knowledge to automatically identify scenario-specific terms. It is impractical to ask users or domain experts to manually identify scenario-specific terms for every query and all possible scenarios. Therefore, an automatic approach is highly desirable. However, the distinction between scenario-specific expansion terms and non-scenario-specific ones may seem apparent to a human expert, but can be very difficult for a program. To treat this distinction, we propose to exploit a domain-specific knowledge source.
- *Incompleteness of knowledge sources*. Knowledge sources are usually not specifically designed for the purpose of scenario-specific retrieval. As a result, scenarios frequently appearing in medical queries may not be adequately supported by those knowledge sources. We propose a knowledge-acquisition methodology to supplement the existing knowledge sources with additional knowledge that supports undefined scenarios.

The rest of this paper is organized as follows. We first present a framework for knowledgebased query expansion in Section 2. We then describe the detailed method in this framework in Section 3. We experimentally evaluate the method and report the results in Section 4. In Section 5, we address the issue of supplementing a knowledge source via knowledge acquisition. We further discuss the relevancy of expansion terms judged by domain experts in Section 6.

2 A framework for knowledge-based query expansion

Figure 1 depicts the components in a knowledge-based query expansion and retrieval framework. For a given query, *Statistical Query Expansion* (whose scope is marked by the inner dotted rectangle) will first derive *candidate expansion concepts*³ that are statistically cooccurring with the given query concepts (Section 3.1) and assign weights to each candidate concept according to the statistical cooccurrence. Such weights will be carried through the framework.

Based on the candidate concepts derived by statistical expansion, *Knowledge-based Query Expansion* (whose scope is marked by the outer dotted rectangle) further derives the scenario-specific expansion concepts, with the aid of a domain knowledge source such as UMLS (NLM, 2001) (Section 3.2). Such knowledge may be incomplete and fail to include all possible query scenarios. Therefore, in an offline process, we apply a *Knowledge Acquisition and Supplementation* module to supplement the incomplete knowledge (Section 5).

After the query is expanded with scenario-specific concepts, we employ a *Vector Space Model* (VSM) to compare the similarity between the expanded query and each document. Top-ranked documents with the highest similarity measures are output to the user.

³ In the rest of this paper, a concept is referred to as a word or a word phrase that has a concrete meaning in a particular application domain. In the medical domain, concepts in free text can be extracted using existing tools, e.g., MetaMap (Aronson, 2001), Index Finder (Zou et al., 2003), etc.

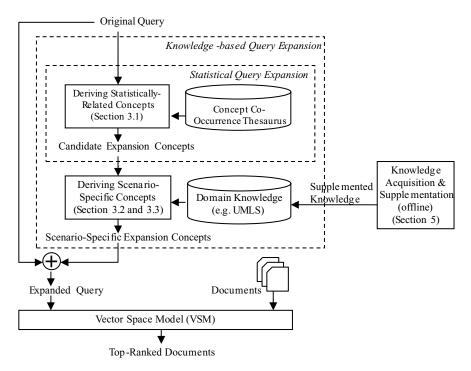


Fig. 1 A knowledge-based query expansion and retrieval framework

3 Method

Formally, the problem for knowledge-based query expansion can be stated as follows: Given a scenario-specific query with a key concept denoted as c_{key} (e.g., lung cancer or keratoconus⁴) and a set of scenario concepts denoted as c_s (e.g., treatment or diagnosis), we need to derive specialized concepts that are related to C_{key} and the relations should be specific to the scenarios defined by c_s .

In this section, we describe how to derive such scenario-specific concepts first by presenting existing statistical query expansion methods which generate candidates for such scenariospecific concepts. We then propose a knowledge-based method that selects scenario-specific concepts from this candidate set with the aid of a domain knowledge source.

3.1 Deriving statistically-related expansion concepts

Statistical expansion is also referred to as *automatic query expansion* (Efthimiadis, 1996; Mitra et al., 1998). The basic idea is to derive concepts that are statistically related to the given query concepts, where the statistical correlation is derived from a document collection (e.g., OHSUMED; Hersh et al., 1994). Appending such concepts to the original query makes the query expression more specialized and helps the query better match relevant

⁴ An eye disease.

Deringer

documents. Depending on how such statistically-related concepts are derived, statistical expansion methods fall into two major categories:

- Cooccurrence-thesaurus-based expansion (Jing and Croft, 1994; Qiu and Frei, 1993; Xu and Croft, 1996). In this method, a concept cooccurrence thesaurus is first constructed automatically offline. Given a vocabulary of M concepts, the thesaurus is an $M \times M$ matrix, where the $\langle i, j \rangle$ element quantifies the cooccurrence between concept i and concept j. When a query is posed, we look up the thesaurus to find all concepts that statistically cooccur with concepts in the given query and assign weights to those cooccurring concepts according to the values in the cooccurrence matrix. A detailed procedure for computing the cooccurrence matrix and for assigning weights to expansion concepts can be found in Qiu and Frei (1993).
- *Pseudo-relevance-feedback-based expansion* (Buckley et al., 1994, 1995; Efthimiadis and Biron, 1993; Mitra et al., 1998; Robertson et al., 1994). In pseudo-relevance feedback, the original query is used to perform an initial retrieval. Concepts extracted from top-ranked documents in the initial retrieval are considered statistically related and are appended to the original query. This approach resembles the well-known *relevance feedback* approach except that, instead of asking users to identify relevant documents as feedback, top-ranked (e.g., top-10) documents are automatically treated as "pseudo" relevant documents and are inserted into the feedback loop. Weight assignment in pseudo-relevance feedback (Buckley et al., 1994) typically follows the same weighting scheme ($\langle \alpha, \beta, \gamma \rangle$) for conventional relevance feedback techniques (Rocchio, 1971).

We note that the choice of statistical expansion method is orthogonal to the design of the knowledge-based expansion framework (Fig. 1). In our current experimental evaluation, we used the cooccurrence-thesaurus-based method to derive statistically-related concepts. For convenience of discussion, we use $co(c_i, c_j)$ to denote the cooccurrence between concept c_i and c_j , a value that appears as the $\langle i, j \rangle$ element in the $M \times M$ cooccurrence matrix. Table 1 lists the top-15 concepts that are statistically-related to keratoconus using the cooccurrence measure. Here, the cooccurrence measure is computed from the OHSUMED corpus that will be described in detail in Section 4.1.

Table 1 Concepts that statistically correlate to 1	#	Concepts that statistically correlate to keratoconus
keratoconus	1	Fuchs dystrophy
	2	Penetrating keratoplasty
	3	Epikeratoplasty
	4	Corneal ectasia
	5	Acute hydrops
	6	Keratometry
	7	Corneal topography
	8	Corneal
	9	Aphakic corneal edema
	10	Epikeratophakia
	11	Granular dystrophy corneal
	12	Keratoplasty
	13	Central cornea
	14	Contact lens
	15	Ghost vessels

3.2 Deriving scenario-specific expansion concepts

Using a statistical expansion method, we can derive a set of concepts that are statisticallyrelated to the key concept, c_{key} , of the given query. Only a subset of these concepts are relevant to the given query's scenario, e.g., treatment. For example, the 5th and 8th concepts in Table 1, which are acute hydrops and corneal, are not related to the treatment of keratoconus. Therefore, in terms of deriving expansion concepts for query keratoconus treatment, these concepts should be filtered out. In this section, we will first describe the type of knowledge structure that enables us to perform this filtering and then present the filtering procedure.

3.2.1 UMLS—The knowledge source

Unified Medical Language System (UMLS) is a standard medical knowledge source developed by the National Library of Medicine. It consists of the Metathesaurus, the Semantic Network, and the SPECIALIST lexicon. The Semantic Network provides the essential knowledge structures for deriving scenario-specific expansion concepts, and is the primary focus of the following discussion. The Metathesaurus, which defines over 800,000 medical concepts and the hypernym/hyponym relationships among them, is used in our study for two purposes: (1) detecting concepts in both queries and document and (2) expanding hypernyms/hyponyms of a query's key concept. The second purpose will be further illustrated in Section 3.3. The lexicon is mainly used for unifying lexical features in medical-text-related natural language processing (NLP) and is not used in our study.

The Semantic Network defines about 100 *semantic types* such as Disease or Syndrome, Body Part, etc. Each semantic type corresponds to a class/category of concepts. The semantic type of Disease or Syndrome, for instance, corresponds to 44,000 concepts in the Metathesaurus such as keratoconus, lung cancer, diabetes, etc. Besides the list of semantic types, the Semantic Network also defines the relations among various semantic types, such as treats and diagnoses. Such relations link isolated semantic types into a graph/network structure. The top half of Fig. 2 presents a fragment of this network, which includes all semantic types that have a treats relation with the semantic type Disease or Syndrome. Relations such as treats in Fig. 2 should be interpreted as follows: Any concepts that belong to semantic type Therapeutic or Preventive Procedure, e.g., penetrating keratoplasty or chemotherapy, have the potential to treat concepts that belong to the semantic type Disease or Syndrome, e.g., keratoconus or lung cancer. However, it is not indicated whether such relations concretely exist between two concepts, e.g., a treats relation between penetrating keratoplasty and lung cancer.

3.2.2 A knowledge-based method to derive scenario-specific expansion concepts

Given the knowledge structure in the Semantic Network, the basic idea in identifying scenario-specific expansion concept is to use this knowledge structure to filter out statistically-correlated concepts which do not belong to the "desirable" semantic types. Let us illustrate this idea through Fig. 2, using the treatment scenario as an example: In this figure, we start with the set of concepts that are statistically-related to keratoconus. Our goal in applying the knowledge structure is to identify that: (1) concepts such as penetrating keratoplasty, contact lens, and griffonia have the scenario-specific relation, i.e., treats, with keratoconus and should be kept during 2 springer

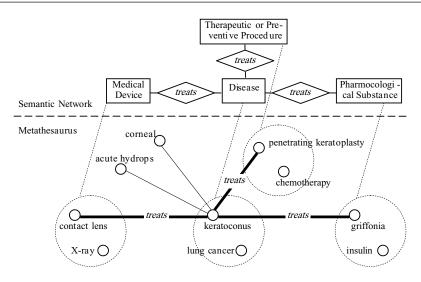


Fig. 2 Using knowledge to identify scenario-specific concept relationships

expansion; (2) concepts such as acute hydrops and corneal do not have the scenario-specific relation with keratoconus and should be filtered out.

In this figure, each solid circle represents one concept, and the solid lines connecting these solid circles indicate strong statistical correlations computed for a pair of concepts, e.g., the solid line between keratoconus and contact lens. A dotted circle represents a class of concepts, and a dotted line links that class of concepts to a corresponding semantic type. For example, concepts keratoconus and lung cancer are in the class that links to Disease or Syndrome.

We identified scenario-specific expansion concepts using the following process: Given a key concept c_{key} of the given query, we first identified the semantic type that c_{key} belongs to. For example, we identified Disease or Syndrome given the key concept keratoconus. Starting from that semantic type, we further followed the relations marked by the query's scenario and reached a set of relevant semantic types. For the previous example, given the query's scenario, treatment, we followed the treats relation to reach the three other semantic types as shown in Fig. 2. Finally, we identified those statistically-related concepts that belong to the relevant semantic types as scenario specific. We further filtered out other statistically-related concepts that do not satisfy this criteria. From the previous example, this final step identified penetrating keratoplasty, contact lens, and griffonia as scenario-specific expansion concepts and filtered out non-scenario-specific ones such as acute hydrops and corneal.

Table 2(a) and (b) shows the lists of the concepts that treat and diagnose keratoconus, respectively. We derived these concepts based on the process described earlier and show the top-15 concepts in terms of their correlation with keratoconus. To highlight the effectiveness in applying the knowledge-based filtering process, we can compare the concepts in Table 2 with those in Table 1 that are statistically correlated with keratoconus. Five out of these 15 statistically correlated concepts are kept in Table 2(a), whereas two are kept in Table 2(b). This comparison suggests that the knowledge structure is effective in filtering out concepts that are not closely related to the scenarios of treatment or diagnosis.

#	(a) Concepts that treat keratoconus	(b) Concepts that diagnose keratoconus
1	Penetrating keratoplasty	Keratometry
2	Epikeratoplasty	Corneal topography
3	Epikeratophakia	Slit lamp examination
4	Keratoplasty	Topical corticosteroid
5	Contact lens	Echocardiography 2 d
6	Thermokeratoplasty	Tem
7	Button	Interferon
8	Secondary lens implant	Alferon
9	Fittings adapters	Analysis
10	Esthesiometer	Microscopy
11	Griffonia	Bleb
12	Trephine	Tetanus toxoid
13	Slit lamps	Antineoplastic
14	Fistulization	Heart auscultation
15	Soft contact lens	Chlorbutin

Table 2 Concepts that treat or diagnose keratoconus

3.3 Hypernym/hyponym expansion

The goal of knowledge-based query expansion is to append specialized terms that appear in relevant documents but not in the original query. Scenario-specific concepts derived from the previous subsection represent a subset of such specialized terms. Another set of highly relevant terms contains hypernym/hyponyms of the key concept c_{key} .⁵ For example, corneal estasia, a hypernym of keratoconus, is frequently mentioned by documents regarding keratoconus, treatment. Therefore, our technique should also expand those concepts that are close to c_{key} in the hypernym/hyponym hierarchy.

To expand hypernyms/hyponyms of the key concept to the original query, we again refer to the UMLS knowledge source. The Metathesaurus component defines not only the concepts but also the hypernym/hyponym relationships among these concepts. For example, Fig. 3 shows the hypernyms (parents), hyponyms (children), and siblings of concept keratoconus, where the siblings of a concept are defined as those concepts that share the same parents with the given concept. Through empirical study (which will be discussed later), we have found that expanding the direct parents, direct children, and siblings to the original query generates the best retrieval performance. This is in comparison to expanding parents/children that are two or more levels away from the key concept. Therefore, in the rest of our discussion, we will focus on expanding only the direct parents/children and siblings.

3.4 Weight adjustment for expansion terms

To match a query and a document using the Vector Space Model (VSM), we represent both the query and the document as vectors. Each term in the query becomes a dimension in the query vector, and receives a weight that quantifies the importance of this term in the entire query. Under this model, any additional term appended to the original query needs to be assigned a weight. An appropriate weight scheme for these additional terms is important

⁵ A hypernym of concept c is a concept with a broader meaning than c, whereas a hyponym is one with a narrower meaning.

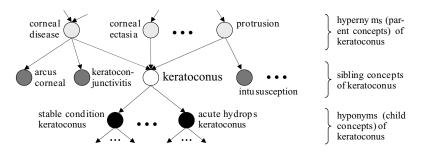


Fig. 3 The direct parents, direct children, and siblings for keratoconus

because "underweighting" will make the additional terms insignificant compared to the original query and lead to minor changes in the ranking of the retrieval results. On the contrary, "overweighting" will make the additional terms improperly significant and cause a "topic drift" for the original query.

In the past, researchers have proposed weighting schemes for these additional terms based on the following intuition: The weight for an additional term c_a should be proportional to its correlation with the original query terms. In our problem, the weight for c_a , w_a , is proportional to its correlation with the key concept c_{key} , i.e.,

$$w_a = co(c_a, c_{\text{key}}) \cdot w_{\text{key}} \tag{1}$$

In Eq. (1), the correlation between c_a and c_{key} , $co(c_a, c_{key})$, is derived using methods described in Section 3.1. w_{key} denotes the weight assigned to the key concept c_{key} . In Section 4.1, we will further explain how w_{key} is decided according to a common weighting scheme. Given that $co(c_a, c_{key})$ lies in [0, 1], the weight that c_a receives will not exceed that of c_{key} . Using this equation, we compute the weights for the terms that statistically correlate with keratoconus (Table 1) and the weights for those that treat keratoconus (Table 2(a)). We list the weights for these terms in Table 3(a) and (b), respectively. These weights are computed by assuming the weight of the key concept (i.e., w_{key}) keratoconus is 1.

3.4.1 Weight boosting

In our experiments, we will compare the retrieval effectiveness of knowledge-based query expansion with that of statistical expansion. Since the knowledge-based method applies a filtering step to derive a subset of all statistically-related terms, the impact created by this subset on retrieval effectiveness will be less than the entire set of statistically related terms. Therefore, weight adjustments are needed to compensate for the filtering. For instance, in our example of keratoconus, treatment, the "cumulative weight" for all terms in Table 3(b) is obviously smaller than the "cumulative weight" of those in Table 3(a). To increase the impact of the terms derived by the knowledge-based method, we can "boost" their weights by multiplying a linear factor β , so that the cumulative weight of those terms is comparable to those of the statistically related terms. We refer to β as the *boosting factor*. With this factor, we alter Eq. (1) which assigns the weight for any additional term c_a as follows:

۱

$$w_a = \beta \cdot co(c_a, c_{\text{key}}) \cdot w_{\text{key}}$$
(2)
(2)
(2)

Table 3Weights for sampleexpansion concepts		Weight
	(a) Concepts that statistically correlate to keratoconus	
	Fuchs dystrophy	0.289
	Penetrating keratoplasty	0.247
	Epikeratoplasty	0.230
	Corneal ectasia	0.168
	Acute hydrops	0.165
	Keratometry	0.133
	Corneal topography	0.132
	Corneal	0.130
	Aphakic corneal edema	0.122
	Epikeratophakia	0.119
	Granular dystrophy corneal	0.109
	Keratoplasty	0.103
	Central cornea	0.103
	Contact lens	0.101
	Ghost vessels	0.095
	(b) Concepts that treat keratoconus	
	Penetrating keratoplasty	0.247
	Epikeratoplasty	0.230
	Epikeratophakia	0.119
	Keratoplasty	0.103
	Contact lens	0.101
	Thermokeratoplasty	0.092
	Button	0.067
	Secondary lens implant	0.057
	Fittings adapters	0.048
	Esthesiometer	0.043
	Griffonia	0.035
	Trephine	0.033
	Slit lamps	0.032
	Fistulization	0.030
	Soft contact lens	0.026

We derive β based on the following intuition. We quantify the cumulative weight for both the statistical expansion terms (e.g., those in Table 3(a)) and the knowledge-based expansion terms (e.g., those in Table 3(b)). The former cumulative weight will be larger than the latter. We define β to be the former divided by the latter. In this way, the cumulative weight for the knowledge-based expansion terms equals that of the statistical expansion terms after boosting.

More specifically, we quantify the cumulative weight of a set of expansion terms using the length of the "expansion vector" composed by these terms. Here, we define the vector length according to the standard vector space notation: Let $V^{\text{KB}} = \langle w_1^{\text{KB}}, \ldots, w_k^{\text{KB}} \rangle$ be the augmenting vector consisting solely of terms derived by the knowledge-based method, where w_i^{KB} ($1 \le i \le k$) denotes the weight for the *i*th term in knowledge-based expansion (Eq. (1)). Likewise, let $V^{\text{stat}} = \langle w_1^{\text{stat}}, \ldots, w_l^{\text{stat}} \rangle$ be the augmenting vector consisting of all statistically related terms. The process of deriving $\{w_1^{\text{KB}}, \ldots, w_k^{\text{KB}}\}$ yields k < l. Consequently, $\{w_1^{\text{KB}}, \ldots, w_k^{\text{KB}}\} \subset \{w_1^{\text{stat}}, \ldots, w_l^{\text{stat}}\}$. Let $|V^{\text{KB}}|$ be the length of the vector V^{KB} , i.e.,

$$V^{\text{KB}}| = \sqrt{(w_1^{\text{KB}})^2 + (w_2^{\text{KB}})^2 + \dots + (w_k^{\text{KB}})^2}$$
(3)

Likewise, let $|V^{\text{stat}}|$ represent the length of vector V^{stat} that can be computed similarly as in Eq. (3). Further, we define the *boosting factor* for V^{KB} to be

$$\beta = \frac{|V^{\text{stat}}|}{|V^{\text{KB}}|} \tag{4}$$

In our experiments, we will experimentally study the effects of boosting by comparing the retrieval results with and without using boosting. Furthermore, we are interested in studying the effects of different levels of boosting to gain insight on the "optimal" boosting level. This motivates us to introduce a *boosting-level-controlling factor* α to refine Eq. (4)

$$\beta_r = 1 + \alpha \cdot \left(\frac{|V^{\text{stat}}|}{|V^{\text{KB}}|} - 1\right) \tag{5}$$

where β_r is the refined boosting factor. The parameter α , ranging within [0, 1], can be used to control the boosting scale. From Eq. (5), we note that $\beta_r = 1$ when we set $\alpha = 0$, which represents no boosting. β_r increases as α increases. As α increases to 1, β_r becomes $\frac{|V^{\text{stat}}|}{|V^{\text{KB}}|}$. (In our experiments, we have actually evaluated cases by setting $\alpha > 1$. As the results will show later, the retrieval effectiveness is usually suboptimal compared to an α value within [0, 1].) Thus, we can use α to experimentally study the sensitivity of retrieval results with regard to boosting.

4 Experimental results

In this section, we experimentally evaluate the effectiveness of the knowledge-based query expansion for two standard medical corpuses. Our main focus is to compare the results of our technique with that of statistical expansion. We start with the experimental setup and then present the results under selective settings.

4.1 Experiment setup

4.1.1 Testbeds

A testbed for a retrieval experiment consists of three components: (1) a corpus (or a document collection), (2) a set of benchmark queries, and (3) relevance judgments indicating which documents are relevant for each query. Our experiment is based on the following two testbeds:

OHSUMED (Hersh et al., 1994). This testbed has been widely used in medical information retrieval research. OHSUMED consists of (1) a corpus, (2) a query set, and (3) relevance judgments for each query.

Corpus. The corpus consists of the abstracts of 348,000 MEDLINE articles from 1988 to 1992. Each document contains a title, the abstract, a set of Medical Subject Headings (MeSH), author information, publication type, source, a MEDLINE identifier, and a document ID. The MeSH headings are expert-assigned indexing terms drawn from a subset of UMLS concepts. In our experiment, we only keep the title and the abstract in representing each document. We discard the MeSH headings in order to simulate a typical information retrieval setting in which no expert-assigned indexing terms are available.

Scenario	Query IDs
Treatment of a disease	2, 13, 15, 16, 27, 29, 30, 31, 32, 35, 37, 38, 39, 40, 42, 43, 45, 53, 56, 57, 58, 62, 67, 69, 72, 74, 75, 76, 77, 79, 81, 85, 93, 98, 102
Diagnosis of a disease	15, 21, 37, 53, 57, 58, 72, 80, 81, 82, 97
Prevention of a disease	64, 85
Differential diagnosis of a symptom/disease	14, 23, 41, 43, 47, 51, 65, 69, 70, 74, 76, 103
Pathophysiology of a disease	2, 3, 26, 64, 77
Complications of a disease/medication	3, 30, 52, 61, 62, 66, 79
Etiology of a disease	14, 26, 29
Risk factors of a disease	35, 64, 85
Prognosis of a disease	45
Epidemiology of a disease	3
Research of a disease	75
Organisms of a disease	81
Criteria of medication	49, 52, 94
When to perform a medication	33
Preventive healthcare for a type of patients	96

 Table 4
 IDs of OHSUMED queries mentioning each scenario

- *Query set*. The query set consists of 106 queries. Each query contains a patient description, an information request, and a query ID. We are interested in short and general queries. Thus, we use the information-request subportion to represent each query. Among the 106 queries, we have identified a total number of 57 queries that are scenario-specific. In Table 4, we categorize these 57 queries based on the scenario(s) each query mentions. The corresponding ID of each query is listed in this table. (The full text of each query is shown in Liu and Chu (2006)). Note that a query mentioning multiple distinct scenarios will appear multiple times in this table corresponding to its scenarios.
- *Relevance judgments*. For a given OHSUMED query, a document is either judged by experts as definitely-relevant (DR), partially-relevant (PR), irrelevant, or not judged at all (Hersh et al., 1994). In our experiments, we restrict the retrieval to the 14,430 judged documents only and count both the DR and the PR documents as relevant answers as we measure the precision-recall of a particular retrieval method.⁶

The McMaster Clinical HEDGES Database (Montori et al., 2003; Wilczynski et al., 2001; Wilczynski and Haynes, 2003; Wong et al., 2003). This testbed was originally constructed for the task of medical document classification instead of free-text query answering. As a result, adaptation is needed for our study. We will first describe the original dataset, and then explain how we adapted it to make it a usable testbed for our experimental evaluation.

• Original dataset. The McMaster Clinical HEDGES Database contains 48,000 PubMed articles published in 2000. Each article was classified into the following scenario categories: treatment, diagnosis, etiology, prognosis, clinical prediction guide of a disease, economics of a healthcare issue, or review of a healthcare topic. Consensus about the classification was drawn among six human experts (Wilczynski et al., 2001). When the experts classified each article, they had access to the hardcopies of the full text. However, to construct a

⁶ Treating both the DR and the PR documents as relevant documents is consistent with the settings in existing studies (Hersh et al., 1994, 2000).

testbed for our retrieval system, we were only able to download the title and abstract of each article from the PubMed system. (The full text of each article is typically unavailable through PubMed.)

- *Construction of scenario-specific queries*. Since the McMaster Clinical HEDGES Database is constructed to test document classification, it does not contain a query set. Using the following procedure, we constructed a set of 55 scenario-specific queries, and determined the relevance judgments for these queries based on the document classification that can be adapted for these queries:
 - Step 1. We identified all the disease/symptom concepts in the OHSUMED query set. We identified such concepts based on their semantic type information (defined by UMLS). We used these concepts as the key concepts in constructing our scenario-specific queries for the McMaster testbed. In selecting these concepts, we manually filtered out eight concepts (out of an original number of 90 concepts) that we considered as too general to make a scenario-specific query, e.g., infection, lesion, and carcinoma. After this step, we obtained 82 such key concepts.
 - Step 2. For each key concept identified in Step 1, we constructed four scenariospecific queries, namely the treatment, diagnosis, etiology, and prognosis of a disease/symptom. For example, for the concept breast cancer, we constructed the queries breast cancer treatment, breast cancer diagnosis, breast cancer etiology, and breast cancer prognosis. We restricted our study to these four scenarios because our current knowledge source only covers these four scenarios.
 - Step 3. For each query generated in Step 2, we generated its relevance judgments by applying the following simple criterion: A document is considered to be relevant to a given query if (1) experts have classified the document to the category of the query's scenario and (2) the document mentions the query's key concept. This criterion has been our best choice to automate the process of generating relevance judgments on a relatively large scale; however, it may misidentify irrelevant documents as relevant. After we identified the relevant documents for each query, we further filtered out certain queries based on the intuition that a query with too few relevance judgments will lead to less reliable retrieval results (especially in terms of precision/recall). For example, for a query with only one relevant document, two similar retrieval systems may obtain completely different precision/recall results if one ranks the relevant document on top, and another accidentally ranks it out of top-10. To implement this intuition, we filtered out queries that have less than five relevant documents. After this filtering step, we were left with 55 queries.

Due to space limitations, we show the 55 McMaster queries together with the scenarios identified for each query in the extended version of this paper (Liu and Chu, 2006).

4.1.2 VSM and indexing

In Information Retrieval studies, *indexing* typically refers to the step of converting free-text documents and queries to representations comprehensible to a query-document similarity computation model, e.g., the Vector Space Model (VSM) (Salton and McGill, 1983) or a probabilistic retrieval model (Callan et al., 1992). In our study, we focused on experimental evaluation using the stem-based VSM (Salton and McGill, 1983), a VSM that is extensively applied in similar studies.

Using a stem-based VSM, both a query and a document are represented as vectors of word stems. Given a piece of free text, we first removed common stop words such as "a," "the," etc., and then derived word stems from the text using the Lovins stemmer (Lovins, 1968). We further applied the $tf \cdot idf$ weighting scheme (more specifically the $atc \cdot atc$ scheme (Salton and Buckley, 1988)) to assign weights to stems in documents and the query before expansion. (This weighting process yields the weight for the key concept in Eq. (1)).

Under the stem-based VSM, all terms expanded to a given query need to be in the wordstem format. Thus, for expansion concepts derived from procedures in Sections 3.2 and 3.3, we applied the following procedure to identify the corresponding word stems: For each expansion concept, we first looked up its string forms in UMLS. We further removed stop words and used the Lovins stemmer to convert the string forms into word stems. Lastly, we assigned weights to these expansion word stems using the method described in Section 3.4.

4.2 Retrieval performance

In the following, we study the performance improvement of knowledge-based expansion compared to that of statistical expansion. We first study the improvements for selected expansion sizes, then study the sensitivity of boosting for selected query scenarios.

The retrieval performance is measured using the following three different metrics:

avgp—11-point precision average (precision averaged over the 11 standard recall points (Salton and McGill, 1983))
 p@10—precision in top-10 retrieved documents
 p@20—precision in top-20 retrieved documents

4.2.1 Expansion sizes

For a given expansion size *s*, we used both knowledge-based expansion and statistical expansion to expand the top-*s* stems that have the heaviest weights. For knowledge-based expansion, no weight boosting was applied at this stage.

We compute the three metrics for both methods on the OHSUMED and McMaster testbeds. We further average the results over the queries in these two testbeds. Table 5 shows the performance comparison of the two methods on both testbeds, under various metrics. The first row in each subtable shows the performance of statistical expansion, whereas the second row shows that of knowledge-based expansion and its percentage of improvement over statistical expansion.

In these figures, "s = All" means appending all possible expansion terms that have a nonzero weight (Eq. (2)) into the original query. Using the knowledge-based method, setting "s = All" led to expanding 1717 terms to each query on average, with standard deviation as 1755; using the statistical method, it led to an average of 50,317 terms and 15,243 being the standard deviation.

From these experimental results, we observe the following: The performance for knowledge-based expansion generally increases as *s* increases and usually reaches the peak when s = All. (The only exception is in the case of using the *avgp* metric on the McMaster testbed, in which the performance of the knowledge-based method roughly remains stable as *s* increases.) However, the performance of the statistical method degrades as *s* becomes larger. On the OHSUMED testbed, its performance degrades after s = 100 (Table 5(a)) or s = 200 (Table 5(b) and (c)); on the McMaster testbed, the performance starts degrading almost immediately after *s* becomes greater than 20. This is due to the fact that statistical $\sum Springer$

Table 5Performance comparison of the two e	of the two expansion methods under various expansion sizes	nods under vari	ous expansion	sizes					
					S				
	10	20	30	40	50	100	200	300	All
(a) Performance comparison using the <i>avgp</i> met	he avgp metric for the OHSUMED testbed	SUMED testbe	p						
Statistical expansion	0.417	0.424	0.428	0.43	0.429	0.432	0.429	0.43	0.425
Knowledge-based expansion	0.422	0.431	0.430	0.432	0.434	0.438	0.442	0.443	0.445
(% of improvement)	(1.2%)	(1.7%)	(0.5%)	(0.5%)	(1.2%)	(1.4%)	(3.0%)	(3.0%)	(4.7%)
(b) Performance comparison using the $p@l0$ metric for the OHSUMED testbed	etric for the OF	HSUMED test	bed						
Statistical expansion	0.535	0.546	0.549	0.553	0.551	0.567	0.581	0.574	0.567
Knowledge-based expansion	0.544	0.547	0.554	0.551	0.553	0.572	0.572	0.577	0.588
(% of improvement)	(1.7%)	(0.2%)	(1.0%)	(-0.4%)	(0.4%)	(0.9%)	(-1.5%)	(0.5%)	(3.7%)
rison using t	he p@20 metric for the OHSUMED testbed	HSUMED testb	ed						
Statistical expansion	0.482	0.491	0.493	0.491	0.492	0.496	0.497	0.493	0.496
Knowledge-based expansion	0.483	0.491	0.494	0.496	0.493	0.498	0.496	0.497	0.498
(% of improvement)	(0.2%)	(0%)	(0.2%)	(1%)	(0.2%)	(0.4%)	(-0.2%)	(0.8%)	(0.4%)
urison using t	he avgp metrie for the McMaster testbed	Master testbed							
Statistical expansion	0.326	0.328	0.325	0.324	0.323	0.319	0.311	0.309	0.295
Knowledge-based expansion	0.325	0.328	0.324	0.326	0.325	0.324	0.321	0.32	0.321
(% of improvement)	(-0.1%)	(0.1%)	(-0.3%)	(0.8%)	(0.4%)	(1.4%)	(3.3%)	(3.4%)	(%)
(e) Performance comparison using the $p@10$ me	he p@10 metric for the McMaster testbed	cMaster testbed	-						
Statistical expansion	0.316	0.324	0.324	0.318	0.324	0.311	0.295	0.3	0.293
Knowledge-based expansion	0.322	0.324	0.322	0.325	0.322	0.318	0.315	0.32	0.335
(% of improvement)	(1.7%)	(0%)	(-0.6%)	(2.3%)	(-0.6%)	(2.3%)	(6.8%)	(6.7%)	(14.3%)
(f) Performance comparison using the $p@20$ metric for the McMaster testbed	etric for the Mc	Master testbed							
Statistical expansion	0.285	0.285	0.285	0.283	0.283	0.281	0.279	0.278	0.279
Knowledge-based expansion	0.285	0.287	0.287	0.291	0.29	0.293	0.286	0.291	0.292
(% of improvement)	(0.3%)	(0.6%)	(1%)	(2.9%)	(2.6%)	(4.2%)	(2.6%)	(4.6%)	(4.6%)

expansion does not distinguish between expansion terms that are scenario-specific and those that are not. As a result, as more terms are appended to the original query, the negative effect of including those non-scenario-specific terms begins to accumulate and after a certain point, the performance drops. In contrast, the knowledge-based method appends scenariospecific terms only, and consequently, the performance of the knowledge-based method keeps increasing as more "useful" terms are appended.

We have also compared the statistical expansion method with no expansion, to understand the general effectiveness of query expansion on the scenario-specific queries we chose. Due to space limit, we have not included the result of this comparison. In general, statistical expansion consistently outperforms the no-expansion method by more than 5%, which represents a significant improvement. In other words, the method of statistical expansion that we are comparing against already generates reasonably good retrieval results.)

4.2.2 The effectiveness of weight boosting

In the next experiments, we multiplied a boosting factor to the weights of knowledge-based expansion terms (Eq. (2)). The boosting factor β is computed using Eq. (5), under the different settings of $\alpha = 0.25$, 0.5, 0.75, 1, 1.25, 1.5. Tables 6–11 show the effects of different boosting amounts on the performance for knowledge-based query expansion, under the three metrics and for the two testbeds. Each cell in these tables shows (1) the performance of knowledge-based expansion and (2) the percentage of improvement of knowledge-based expansion over statistical expansion under the same expansion size. In these tables, the thick-bordered cells represent the best performance for that column (i.e., under the same setting of expansion size); shaded cells represent the best performance in the entire table is highlighted in the shaded and thick-bordered cell.

The following observations can be made from these results:

					S				
α	10	20	30	40	50	100	200	300	All
0 (no	0.422	0.431	0.430	0.432	0.434	0.438	0.442	0.443	0.445
boosting)	(1.2%)	(1.7%)	(0.5%)	(0.5%)	(1.2%)	(1.4%)	(3.0%)	(3.0%)	(4.7%)
0.25	0.425	0.436	0.435	0.436	0.439	0.443	0.445	0.448	0.450
	(1.9%)	(2.8%)	(1.6%)	(1.4%)	(2.3%)	(2.5%)	(3.7%)	(4.2%)	(5.9%)
0.5	0.426	0.435	0.438	0.439	0.440	0.444	0.447	0.450	0.451
	(2.2%)	(2.6%)	(2.3%)	(2.1%)	(2.6%)	(2.8%)	(4.2%)	(4.7%)	(6.1%)
0.75	0.428	0.436	0.437	0.439	0.440	0.444	0.447	0.450	0.450
	(2.6%)	(2.8%)	(2.1%)	(2.1%)	(2.6%)	(2.8%)	(4.2%)	(4.7%)	(5.9%)
1	0.428	0.436	0.437	0.437	0.439	0.443	0.446	0.450	0.452
	(2.6%)	(2.8%)	(2.1%)	(1.6%)	(2.3%)	(2.5%)	(4%)	(4.7%)	(6.4%)
1.25	0.426	0.436	0.435	0.437	0.439	0.442	0.445	0.449	0.450
	(2.2%)	(2.8%)	(1.6%)	(1.6%)	(2.3%)	(2.3%)	(3.7%)	(4.4%)	(5.9%)
1.5	0.425	0.435	0.434	0.436	0.439	0.439	0.443	0.445	0.447
	(1.9%)	(2.6%)	(1.4%)	(1.4%)	(2.3%)	(1.6%)	(3.3%)	(3.5%)	(5.2%)

 Table 6
 Weight boosting for the OHSUMED testbed, measured by avgp

					S				
α	10	20	30	40	50	100	200	300	All
0 (no	0.544	0.547	0.554	0.551	0.553	0.572	0.572	0.577	0.588
boosting)	(1.7%)	(0.2%)	(1.0%)	(-0.4%)	(0.4%)	(0.9%)	(-1.5%)	(0.5%)	(3.7%)
0.25	0.549	0.556	0.556	0.558	0.567	0.572	0.577	0.588	0.595
	(2.6%)	(1.8%)	(1.3%)	(0.9%)	(2.9%)	(0.9%)	(-0.7%)	(2.4%)	(4.9%)
0.5	0.549	0.561	0.563	0.565	0.570	0.584	0.586	0.593	0.6
	(2.6%)	(2.7%)	(2.6%)	(2.2%)	(3.4%)	(3%)	(0.9%)	(3.3%)	(5.8%)
0.75	0.546	0.565	0.561	0.568	0.568	0.589	0.584	0.595	0.596
	(2.1%)	(3.5%)	(2.2%)	(2.7%)	(3.1%)	(3.9%)	(0.5%)	(3.7%)	(5.1%)
1	0.552	0.567	0.568	0.577	0.577	0.595	0.586	0.595	0.6
	(3.2%)	(3.8%)	(3.5%)	(4.3%)	(4.7%)	(4.9%)	(0.9%)	(3.7%)	(5.8%)
1.25	0.554	0.560	0.567	0.567	0.572	0.582	0.579	0.591	0.593
	(3.6%)	(2.6%)	(3.3%)	(2.5%)	(3.8%)	(2.6%)	(-0.3%)	(3%)	(4.6%)
1.5	0.558	0.558	0.570	0.570	0.574	0.581	0.577	0.588	0.584
	(4.3%)	(2.2%)	(3.8%)	(3.1%)	(4.2%)	(2.5%)	(-0.7%)	(2.4%)	(3%)

Table 7 Weight boosting for the OHSUMED testbed, measured by p@10

Table 8 Weight boosting for the OHSUMED testbed, measured by p@20

					S				
α	10	20	30	40	50	100	200	300	All
0 (no	0.483	0.491	0.494	0.496	0.493	0.498	0.496	0.497	0.498
boosting)	(0.2%)	(0%)	(0.2%)	(1%)	(0.2%)	(0.4%)	(-0.2%)	(0.8%)	(0.4%)
0.25	0.486	0.496	0.494	0.499	0.496	0.503	0.502	0.503	0.502
	(0.8%)	(1%)	(0.2%)	(1.6%)	(0.8%)	(1.4%)	(1%)	(2%)	(1.2%)
0.5	0.486	0.499	0.499	0.503	0.502	0.509	0.509	0.511	0.511
	(0.8%)	(1.6%)	(1.2%)	(2.4%)	(2%)	(2.6%)	(2.4%)	(3.7%)	(3%)
0.75	0.487	0.496	0.499	0.509	0.507	0.510	0.512	0.510	0.511
	(1%)	(1%)	(1.2%)	(3.7%)	(3%)	(2.8%)	(3%)	(3.4%)	(3%)
1	0.483	0.498	0.501	0.509	0.507	0.511	0.517	0.512	0.510
	(0.2%)	(1.4%)	(1.6%)	(3.7%)	(3%)	(3%)	(4%)	(3.9%)	(2.8%)
1.25	0.482	0.496	0.498	0.510	0.509	0.514	0.514	0.513	0.511
	(0%)	(1%)	(1%)	(3.9%)	(3.5%)	(3.6%)	(3.4%)	(4.1%)	(3%)
1.5	0.487	0.492	0.498	0.508	0.504	0.513	0.513	0.511	0.507
	(1%)	(0.2%)	(1%)	(3.5%)	(3.4%)	(3.4%)	(3.2%)	(3.7%)	(2.2%)

- For the OHSUMED testbed, the best performance within each column (the thick-bordered cells) generally falls in the range from $\alpha = 0.5$ to $\alpha = 1.25$. This indicates that boosting helps improve the performance of knowledge-based expansion. In particular, boosting introduces significant improvements under the metrics of p@10 and p@20. We note that setting $\alpha = 0.5$ or 0.75 generally yields the best boosting effect for the *avgp* metric; setting $\alpha = 1$ or 1.25 yields better performances for the p@10 and p@20 metrics.
- For the McMaster testbed, however, boosting seems to be less effective: The best performance within each column falls in the range from $\alpha = 0$ to $\alpha = 0.75$.
- For both testbeds, if we fix the boosting factor, the best performance within each row (the shaded cells) is generally achieved by having an expansion size *s* as large as possible (with

					S				
α	10	20	30	40	50	100	200	300	All
0 (no boosting)	0.325 (-0.1%)	0.328 (0.1%)	0.324 (-0.3%)	0.326 (0.8%)	0.325 (0.4%)	0.324 (1.4%)	0.321 (3.3%)	0.32 (3.4%)	0.321 (9%)
0.25	0.325	0.326	0.324	0.325	0.323	0.322	0.32	0.315	0.318
	(-0.3%)	(-0.5%)	(-0.5%)	(0.3%)	(-0.2%)	(1%)	(2.7%)	(1.9%)	(8%)
0.5	0.324	0.326	0.321	0.323	0.319	0.321	0.316	0.313	0.314
	(-0.5%)	(-0.8%)	(-1.2%)	(-0.3%)	(-1.3%)	(0.5%)	(1.7%)	(1.2%)	(6.5%)
0.75	0.326	0.321	0.321	0.321	0.319	0.318	0.315	0.311	0.311
	(0.1%)	(-2.1%)	(-1.5%)	(-0.7%)	(-1.4%)	(-0.4%)	(1.2%)	(0.8%)	(5.5%)
1	0.323	0.32	0.317	0.317	0.317	0.315	0.312	0.311	0.31
	(-0.7%)	(-2.6%)	(-2.6%)	(-2%)	(-1.9%)	(-1.4%)	(0.4%)	(0.6%)	(5.2%)
1.25	0.321	0.318	0.316	0.318	0.315	0.313	0.311	0.309	0.309
	(-1.3%)	(-3%)	(-2.8%)	(-1.8%)	(-2.5%)	(-2%)	(0%)	(0%)	(5%)
1.5	0.317	0.315	0.314	0.316	0.313	0.311	0.308	0.307	0.306
	(-2.5%)	(-3.9%)	(-3.5%)	(-2.5%)	(-3.3%)	(-2.6%)	(-0.9%)	(-0.6%)	(3.8%)

 Table 9
 Weight boosting for the McMaster testbed, measured by avgp

Table 10 Weight boosting for the McMaster testbed, measured by *p@10*

					S				
α	10	20	30	40	50	100	200	300	All
0 (no boosting)	0.322 (1.7%)	0.324 (0%)	0.322 (-0.6%)	0.325 (2.3%)	0.322 (-0.6%)	0.318 (2.3%)	0.315 (6.8%)	0.32 (6.7%)	0.335 (14.3%)
0.25	0.32 (1.1%)	0.322 (-0.6%)	0.318 (-1.7%)	0.322 (1.1%)	0.32 (-1.1%)	0.315 (1.2%)	0.316 (7.4%)	0.313 (4.2%)	0.324 (10.6%)
0.5	0.322 (1.7%)	0.329 (1.7%)	0.32 (-1.1%)	0.32 (0.6%)	0.318 (-1.7%)	0.318 (2.3%)	0.313 (6.2%)	0.311 (3.6%)	0.318 (8.7%)
0.75	0.318 (0.6%)	0.324 (0%)	0.316 (-2.2%)	0.307 (-3.4%)	0.313 (-3.4%)	0.313 (0.6%)	0.307 (4.3%)	0.315 (4.8%)	0.32 (9.3%)
1	0.318 (0.6%)	0.322 (-0.6%)	0.311 (-3.9%)	0.305 (-4%)	0.313 (-3.4%)	0.315 (1.2%)	0.316 (7.4%)	0.32 (6.7%)	0.32 (9.3%)
1.25	0.316 (0%)	0.32 (-1.1%)	0.313 (-3.4%)	0.311 (-2.3%)	0.315 (-2.8%)	0.315 (1.2%)	0.311 (5.6%)	0.315 (4.8%)	0.322 (9.9%)
1.5	0.318 (0.6%)	0.318 (-1.7%)	0.305 (-5.6%)	0.311 (-2.3%)	0.315 (-2.8%)	0.311 (0%)	0.313 (6.2%)	0.315 (4.8%)	0.325 (11.2%)

the exception case of the *avgp* metric measured on McMaster). This is consistent with the reported results in the previous experiments.

4.2.3 Sensitivity of performance improvements with query scenarios

We now study how knowledge-based expansion performs for different query scenarios. For the OHSUMED testbed, we grouped the 57 queries according to their scenarios, and further selected the five largest groups of scenarios, namely treatment, diagnosis, pathophysiology of a disease, differential diagnosis of a symptom/disease, and complications of a disease/medication. We skipped the remaining scenarios because each of these scenarios has too few queries to derive reliable statistics. (The number of queries that belong to each scenario can be easily counted from Table 4.) Similarly, we grouped the 55 McMaster queries based on the four scenarios they belong to: namely treatment, diagnosis, etiology, and prognosis of a disease.

					S				
α	10	20	30	40	50	100	200	300	All
0 (no	0.285	0.287	0.287	0.291	0.29	0.293	0.286	0.291	0.292
boosting)	(0.3%)	(0.6%)	(1%)	(2.9%)	(2.6%)	(4.2%)	(2.6%)	(4.6%)	(4.6%)
0.25	0.285	0.289	0.287	0.287	0.289	0.289	0.285	0.287	0.289
	(0.3%)	(1.3%)	(1%)	(1.6%)	(2.3%)	(2.9%)	(2%)	(3.3%)	(3.6%)
0.5	0.285	0.288	0.288	0.286	0.29	0.287	0.285	0.288	0.288
	(0.3%)	(1%)	(1.3%)	(1.3%)	(2.6%)	(2.3%)	(2%)	(3.6%)	(3.3%)
0.75	0.29	0.285	0.288	0.285	0.293	0.286	0.287	0.288	0.285
	(1.9%)	(0%)	(1.3%)	(0.6%)	(3.5%)	(1.9%)	(2.9%)	(3.6%)	(2.3%)
1	0.287	0.287	0.285	0.282	0.293	0.288	0.286	0.285	0.285
	(1%)	(0.6%)	(0.3%)	(-0.3%)	(3.5%)	(2.6%)	(2.6%)	(2.3%)	(2.3%)
1.25	0.287	0.286	0.285	0.285	0.291	0.288	0.281	0.284	0.288
	(1%)	(0.3%)	(0.3%)	(0.6%)	(2.9%)	(2.6%)	(0.7%)	(2%)	(3.3%)
1.5	0.284	0.284	0.286	0.283	0.293	0.289	0.285	0.285	0.289
	(-0.3%)	(-0.6%)	(0.6%)	(0%)	(3.5%)	(2.9%)	(2%)	(2.3%)	(3.6%)

Table 11 Weight boosting for the McMaster testbed, measured by p@20

We average the performance of knowledge-based expansion within each group of queries and show the *avgp*, p@10 and p@20 results in Tables 12–14. Each cell in these tables shows (1) the performance of knowledge-based expansion averaged over the corresponding group of queries, under the corresponding boosting setting (α), and (2) the percentage of improvement of knowledge-based expansion over statistical expansion under the same settings. For example, the shaded cell in Table 12 shows that among the 35 treatment OHSUMED queries, under the boosting setting of $\alpha = 0.75$, knowledge-based expansion achieves an average *avgp* of 0.474. This represents a 6.0% improvement over the statistical method measured within the same group of queries.

To derive the results in Tables 12–14, we set the expansion size s = AII, AII, and 200, respectively; for the results in Tables 15–17, we set the expansion size s = 20, AII, and 50. Such settings are based on our observations in the previous subsection where the knowledge-based method tends to perform the best with these expansion sizes under the corresponding evaluation metrics.

Table 12Performance improvements for selected scenarios measured by avgp for the OHSUMED testbed.Expansion size s = All

			Scenario		
α	Treatment of a disease	Differential diagnosis of a symptom/disease	Diagnosis of a disease	Complication of a disease/ medication	Pathophysiology of a disease
0	0.465 (3.9%)	0.444 (9.4%)	0.464 (7.5%)	0.466 (2.4%)	0.564 (0.5%)
0.25	0.470 (5.2%)	0.444 (9.4%)	0.470 (9.0%)	0.470 (3.1%)	0.569 (1.4%)
0.5	0.474 (5.9%)	0.439 (8.0%)	0.472 (9.4%)	0.470 (3.2%)	0.571 (1.8%)
0.75	0.474 (6.0%)	0.434 (6.8%)	0.473 (9.7%)	0.464 (2.0%)	0.573 (2.3%)
1	0.474 (5.9%)	0.438 (7.9%)	0.474 (9.8%)	0.466 (2.4%)	0.580 (3.4%)
1.25	0.472 (5.4%)	0.433 (6.6%)	0.480 (11%)	0.470 (3.1%)	0.579 (3.3%)
1.5	0.466 (4.2%)	0.431 (6.1%)	0.475 (9.9%)	0.467 (2.6%)	0.579 (3.3%)



	Scenario				
α	Treatment of a disease	Differential diagnosis of a symptom/disease	Diagnosis of a disease	Complication of a disease/ medication	Pathophysiology of a disease
0	0.597 (4.0%)	0.586 (6.5%)	0.622 (3.7%)	0.550 (-2.0%)	0.720 (-2.7%)
0.25	0.609 (6.0%)	0.586 (6.5%)	0.633 (5.6%)	0.575 (2.2%)	0.720 (-2.7%)
0.5	0.611 (6.5%)	0.539 (7.8%)	0.633 (5.6%)	0.575 (2.2%)	0.740 (0.0%)
0.75	0.603 (5.0%)	0.586 (6.5%)	0.633 (5.6%)	0.563 (0.0%)	0.740 (0.0%)
1	0.606 (5.5%)	0.614 (11.7%)	0.644 (7.4%)	0.563 (0.0%)	0.720 (-2.7%)
1.25	0.597 (4.0%)	0.614 (11.7%)	0.656 (9.3%)	0.575 (2.2%)	0.720 (-2.7%)
1.5	0.586 (2.0%)	0.593 (7.8%)	0.644 (7.4%)	0.575 (2.2%)	0.740 (0.0%)

Table 13 Performance improvements for selected scenarios measured by p@10 for the OHSUMED testbed. Expansion size s = All

Table 14Performance improvements for selected scenarios measured by p@20 for the OHSUMED testbed.Expansion size s = 200

	Scenario				
α	Treatment of a disease	Differential diagnosis of a symptom/disease	Diagnosis of a disease	Complication of a disease/ medication	Pathophysiology of a disease
0	0.497 (-0.3%)	0.500 (1.4%)	0.517 (-1.1%)	0.525 (-2.3%)	0.720 (0.0%)
0.25	0.506 (1.4%)	0.500 (1.4%)	0.539 (3.2%)	0.531 (-1.2%)	0.710 (-1.4%)
0.5	0.514 (3.2%)	0.500 (1.4%)	0.539 (3.2%)	0.538 (0.0%)	0.710 (-1.4%)
0.75	0.520 (4.3%)	0.500 (1.4%)	0.550 (5.3%)	0.538 (0.0%)	0.700 (-2.8%)
1	0.523 (4.9%)	0.507 (2.9%)	0.572 (9.6%)	0.544 (1.2%)	0.700 (-2.8%)
1.25	0.519 (4.0%)	0.507 (2.9%)	0.550 (5.3%)	0.544 (1.2%)	0.700(-2.8%)
1.5	0.516 (3.4%)	0.507 (2.9%)	0.544 (4.3%)	0.544 (1.2%)	0.700 (-2.8%)

Table 15Performance improvements for selected scenarios measured by avgp for the McMaster testbed.Expansion size s = 20

	Scenario				
α	Treatment of a disease	Diagnosis of a disease	Etiology of a disease	Prognosis of a disease	
0	0.49 (-0.6%)	0.145 (3.9%)	0.324 (0.9%)	0.229 (-0.4%)	
0.25	0.488 (-1%)	0.145 (3.8%)	0.319 (-0.7%)	0.23 (-0.1%)	
0.5	0.486 (-1.4%)	0.143 (2.8%)	0.318 (-1%)	0.231 (0.1%)	
0.75	0.484 (-1.9%)	0.143 (2.5%)	0.307 (-4.4%)	0.231 (0.2%)	
1	0.48 (-2.7%)	0.142 (2.1%)	0.304 (-5.2%)	0.232 (0.6%)	
1.25	0.477 (-3.3%)	0.142 (2%)	0.3 (-6.3%)	0.235 (1.8%)	
1.5	0.47 (-4.7%)	0.142 (1.5%)	0.298 (-7.1%)	0.234 (1.7%)	

These results generally suggest that knowledge-based expansion performs differently for queries with different scenarios. More specifically, the method yields more improvements in scenarios such as treatment, differential diagnosis, and diagnosis, whereas it yields less improvements in such scenarios as complication, pathophysiology, etiology, and prognosis. An explanation lies in the different Definition of Springer

	Scenario				
α	Treatment of a disease	Diagnosis of a disease	Etiology of a disease	Prognosis of a disease	
0	0.482 (26.2%)	0.129 (12.5%)	0.324 (5.8%)	0.271 (5.6%)	
0.25	0.465 (21.5%)	0.129 (12.5%)	0.318 (3.8%)	0.257 (0%)	
0.5	0.447 (16.9%)	0.114 (0%)	0.324 (5.8%)	0.257 (0%)	
0.75	0.441 (15.4%)	0.143 (25%)	0.318 (3.8%)	0.264 (2.8%)	
1	0.441 (15.4%)	0.143 (25%)	0.318 (3.8%)	0.264 (2.8%)	
1.25	0.435 (13.8%)	0.143 (25%)	0.318 (3.8%)	0.279 (8.3%)	
1.5	0.441 (15.4%)	0.143 (25%)	0.318 (3.8%)	0.286 (11.1%)	

Table 16 Performance improvements for selected scenarios measured by p@10 for the McMaster testbed. Expansion size s = All

Table 17 Performance improvements for selected scenarios measured by p@20 for the McMaster testbed. Expansion size s = 50

	Scenario				
α	Treatment of a disease	Diagnosis of a disease	Etiology of a disease	Prognosis of a disease	
0	0.462 (3.3%)	0.1 (7.7%)	0.282 (2.1%)	0.186 (0%)	
0.25	0.462 (3.3%)	0.107 (15.4%)	0.276 (0%)	0.186 (0%)	
0.5	0.462 (3.3%)	0.114 (23.1%)	0.276 (0%)	0.186 (0%)	
0.75	0.468 (4.6%)	0.121 (30.8%)	0.271 (-2.1%)	0.193 (3.8%)	
1	0.471 (5.3%)	0.114 (23.1%)	0.268 (-3.2%)	0.196 (5.8%)	
1.25	0.462 (3.3%)	0.114 (23.1%)	0.268 (-3.2%)	0.2 (7.7%)	
1.5	0.468 (4.6%)	0.114 (23.1%)	0.265 (-4.3%)	0.204 (9.6%)	

knowledge structures for these scenarios. The knowledge structures (i.e., the fragments of UMLS Semantic Network such as Fig. 2) for the latter four scenarios were originally missing in UMLS and were acquired by ourselves from experts. (We will further present the details of this knowledge acquisition process in Section 5.) These acquired structures have more semantic types marked as relevant than those for the former three scenarios. As a result, when handling queries with the latter four scenarios, the knowledge-based method keeps more concepts during the filtering step. Thus, the expansion result for the knowledge-based method resembles that of the statistical expansion method, leading to almost equivalent performance between the two methods and less improvements. We believe that a refined clustering and ranking of the knowledge structures for the four scenarios (i.e., complication, pathophysiology, etiology, and prognosis) will increase the improvements in retrieval performance.

4.3 Discussion of results

4.3.1 Choice of α for weight boosting

Our experimental results from Tables 6-11 suggest that weight boosting is helpful in improving retrieval performance. Further, the results shown in Tables 12-17 suggest that the performance of weight boosting is sensitive to the query scenario. Certain query scenarios such as treatment and diagnosis are associated with more compact knowledge D Springer

structures, which lead to significantly less expansion concepts using our knowledge-based method compared to those by statistical expansion. In these scenarios, setting α between 0.75 and 1.25, which represents more aggressive weight boosting, achieves noticeable improvements. In other scenarios associated with less compact knowledge structures, e.g., complication, the difference is insignificant between the set of expansion concepts by our method and those by statistical expansion. As a result, the cumulative weights of the two sets of expansion concepts are close to each other. For such scenarios, our experimental data suggests a more conservative weight boosting with $\alpha \in [0, 0.5]$.

4.3.2 Comparison with previous knowledge-based query expansion studies

Our research differs from most knowledge-based query expansion studies (Hersh et al., 2000; Guo et al., 2004; Plovnick and Zeng, 2004) in the baseline method used for comparison. Most existing studies only compare against a baseline generated by no query expansion. Such studies expand the synonyms, hypernyms, and hyponyms of the original query concepts, and usually report an insignificant improvement (Guo et al., 2004) or even degrading performance (Hersh et al., 2000) compared to the no expansion method. In contrast, our study compares against statistical expansion which, in our experimental setup, has an observed improvement over no expansion by at least 5%.

In Aronson and Rindflesch's study (Aronson and Rindflesch, 1997), the researchers applied the UMLS Metathesaurus to automatically expand synonyms to the original query. In one particular setup, their approach achieved a 5% improvement over a previous study (Srinivasan, 1996) which applied statistical expansion on the same testbed. This result indicates the value of human knowledge in query expansion, and generally aligns with the observation in our experiments. We note that the difference between their research and ours is that their approach is limited to expanding synonyms only, and is not scenario-specific as we have presented in Section 1.

5 Knowledge acquisition

The quality of our knowledge-based method largely depends upon the quality and completeness of the domain-specific knowledge source. The knowledge structure in the UMLS knowledge base is not specifically designed for scenario-specific retrieval. As a result, we discovered some frequently asked scenarios (e.g., etiology or complications of a disease) that are either undefined in UMLS, or defined but with incomplete knowledge. Therefore, we developed a methodology to acquire knowledge and to supplement the UMLS knowledge source. The methodology consists of the following two steps:

- 1. Acquire knowledge for undefined scenarios to supplement the UMLS knowledge source.
- 2. Refine the knowledge of the scenarios defined in the UMLS knowledge source (including the knowledge supplemented by Step 1).
- 5.1 Knowledge acquisition methodology

5.1.1 Knowledge acquisition for undefined scenarios

For an undefined scenario, we present to medical experts an incomplete relationship graph as shown in Fig. 4. Edges in this relationship graph are labeled with one of the undefined \bigotimes Springer

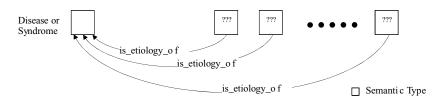


Fig. 4 A sample template to acquire knowledge for previously undefined scenarios

scenarios, e.g., "etiology." The experts will fill in the question marks with existing UMLS semantic types that fit the relationship. For example, because viruses are related to the etiology of a wide variety of diseases, the semantic type "Virus" will replace one of the question marks in Fig. 4. This new relationship graph (etiology of diseases) will be appended to the UMLS Semantic Network, and can be used for queries with the "etiology" scenario.

5.1.2 Knowledge refinement through relevance judgments

A relationship graph for a given scenario (either previously defined by UMLS or newly acquired from Step 1) may be incomplete in including all relevant Semantic Types. A hypothetical example of this incompleteness would be the missing relationship treats between Therapeutic or Preventive Procedure and Disease or Syndrome. Our basic idea in amending this incompleteness is to explore the "implicit" knowledge embedded in the relevance judgments of a standard IR testbed. Such a test-bed typically provides a set of benchmark queries and for each query, a prespecified set of relevant documents. To amend the knowledge structure for a certain scenario, e.g., treatment, we focus on sample queries that are specific to this scenario, e.g., keratoconus treatment. We then study the content of documents that are marked as relevant to these queries. From the content, we can identify concepts that are directly relevant to the query's scenario, e.g., treatment. If the semantic type for those concepts are missing in the knowledge structure, we can then refine the knowledge structure by adding the corresponding semantic types. For example, let us consider a hypothetical case where the type Therapeutic or Preventive Procedure is missing in the knowledge structure of Fig. 2. If by studying the sample query keratoconus treatment, we identify quite a few "Therapeutic or Preventive Procedure" concepts appearing in relevant documents such as penetrating keratoplasty and epikeratoplasty, we are then able to identify Therapeutic or Preventive Procedure as a relevant semantic type and append it to Fig. 2.

Given that a typical benchmark query has a long list of relevant documents, it is laborintensive to study the content of every relevant document. One way to accelerate this process is to first apply an incomplete knowledge structure to perform knowledge-based query expansion and perform retrieval tests based on such expansion. An incomplete knowledge structure leads to an "imperfect" query expansion, which, in turn, fails to retrieve certain relevant documents to the top of the ranked list. Comparing this ranked list with the gold standard and identifying the missing relevant documents will give us pointers to determine the incomplete knowledge. For example, failure to include Therapeutic or Preventive Procedure in the knowledge structure in Fig. 2 prevents us from expanding concepts such as penetrating keratoplasty to the sample query of keratoconus, treatment. As a result, documents with a focus on penetrating keratoplasty will be ranked unfavorably low. After we identify such documents, we can discover the missing expansion concepts contributing to the low rankings and refine the knowledge structure as we have just described.

5.2 Knowledge acquisition process

We chose the 57 scenario-specific queries (Table 4) in the OHSUMED testbed to apply our proposed knowledge-acquisition method because of the following considerations:

- The OHSUMED queries are collected from physicians treating patients in a clinical setting. Therefore, the OHSUMED query scenarios should be representative in healthcare, and the knowledge acquired from these scenarios should be broadly applicable.
- The knowledge-acquisition methodology also requires exploring relevance judgments for a set of benchmark queries. OHSUMED is the largest testbed for medical free-text retrieval that has relevance judgments for knowledge refinement.

We have identified 12 OHSUMED scenarios whose knowledge structures are missing in UMLS. We applied the two-step knowledge-acquisition method to acquire the knowledge structures for these 12 undefined scenarios and to refine the knowledge structures for all scenarios. During the first step of the acquisition process, we interviewed two intern doctors with M.D. degrees at the UCLA School of Medicine. During the interview, we first described the meaning of the relationship graphs as seen in Fig. 4. Afterwards, we presented the entire list of UMLS semantic types to the experts so that appropriate semantic types were filled into the question marks. We communicated the results from one expert to another until they reached a consensus for each scenario. For the second step of knowledge acquisition, we performed retrieval tests on the OHSUMED testbed using both queries expanded by the knowledge-based method and the method of expanding all statistically-related concepts. We focused on 12 queries where the statistical method outperforms the knowledge-based method in terms of the precision in top-10 results. We further applied the method presented in the previous section to study the content of these top-ranked documents and augmented the knowledge structure for the corresponding scenario with appropriate semantic types.

5.3 Knowledge acquisition results

The acquisition results are shown in Table 18. Due to space constraints, we only provide a statistical summary of the results. The Appendix presents the results in full detail.

The scenarios in the first three rows, i.e., treatment, diagnosis, and prevention, are originally defined by UMLS. The first column in these rows shows the number of semantic types marked as relevant for each scenario (i.e., the number of semantic types that experts have filled into the blank rectangles of Fig. 4). The second column for these rows is "N/A" because there was no need to acquire knowledge structure from domain experts for these scenarios. The third column shows the number of semantic types added during knowledge refinement (the second step of knowledge acquisition). For example, for the diagnosis scenario, two additional semantic types, Laboratory or Test Result and Biologically Active Substance were added because of the study on Query # 97: Iron deficiency anemia, which test is the best. These two semantic types were added because the absence of these two types has prevented the knowledge-based method from expanding two critical concepts into the original query: serum ferritin and Fe iron, each belonging to one of the two semantic types. From the relevance judgment set, we noted that missing these two concepts leads to the low ranking of three relevant documents that heavily use these two concepts.

Deringer

Scenarios	# of semantic types defined in UMLS	# of semantic types acquired from experts	# of additional semantic types through knowledge refinement	Total # of semantic types after knowledge aequisition
Treatment of a disease	3	N/A	1	4
Diagnosis of a disease	5	N/A	2	7
Prevention of a disease	1	N/A	0	3
Differential diagnosis of a symptom/disease	N/A	10	4	14
Etiology of a disease	N/A	40	1	41
Risk factors of a disease	N/A	40	2	42
Complications of a disease/medication	N/A	15	0	15
Pathophysiology of a disease	N/A	56	0	56
Prognosis of a disease	N/A	15	2	17
Epidemiology of a disease	N/A	13	0	13
Research of a disease	N/A	28	0	28
Organisms of a disease	N/A	7	0	7
Criteria of medication	N/A	26	0	26
When to perform a medication	N/A	5	6	11
Preventive healthcare for a type of patients	N/A	10	2	12

Table 18 Knowledge acquisition results

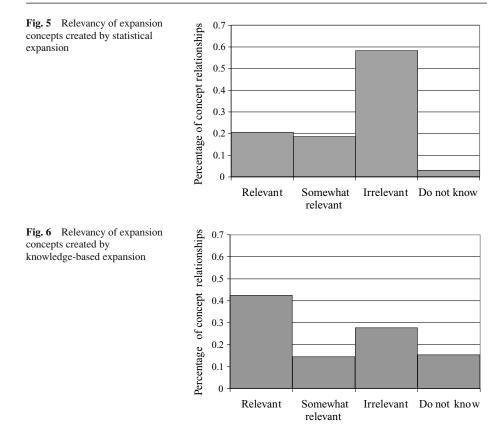
Starting from the fourth row, we list the scenarios for which we need to acquire knowledge structure from domain experts. The first column for these scenarios is "N/A" because these scenarios are originally undefined in UMLS. The second column shows the number of semantic types that experts have filled into the structure template of Fig. 4. The third column shows the number of additional semantic types from knowledge refinement (the second step of knowledge acquisition), and the last column shows the total number of semantic types after knowledge acquisition.

The proposed knowledge-acquisition method on the OHSUMED testbed has shown to be efficient and effective. We finished communicating with domain experts to acquire the knowledge structures for the 12 scenarios in less than 20 h, and spent an additional 20 h to refine the knowledge structure by exploring the relevance judgments. We applied the augmented knowledge source in our knowledge-based query expansion experiments. The augmented knowledge was shown to be effective in helping improve the retrieval performance of the knowledge-based method over the statistical expansion method.

6 Study of the relevancy of expansion concepts by domain experts

Through experiments on the two standard medical text retrieval testbeds, we have observed that under most retrieval settings knowledge-based query expansion outperforms statistical expansion. Our conjecture is that knowledge-based query expansion selects more specific expansion concepts to the original query's scenario than statistical expansion does. To ver-

Deringer



ify this conjecture, we have asked domain experts to manually evaluate the relevancy of expansion concepts.

The basic idea for this study is the following: For each query in a given retrieval testbed, we apply the two query expansion methods to generate two sets of expansion concepts. We then prepare an evaluation form that inquires about the relevancy of each expansion concept to the original query. In this form, we present the query's text, and ask domain experts to judge the relevancy based on the query's scenario(s). For each concept, we provide four scales of relevancy: *relevant, somewhat relevant, irrelevant*, or *do not know*. A concept will be marked as somewhat relevant if the concept is indirectly related to the original query or conditionally relevant in certain clinical cases. We blind the method used to generate each concept. In doing so, we reduce bias that an expert might have toward a particular method.

To implement this idea, we chose the 57 scenario-specific queries in the OHSUMED testbed. We applied the two expansion methods and derived 40 expansion concepts from each method with the highest weights. We presented the evaluation form consisting of these concepts to three medical experts who are intern doctors at the UCLA School of Medicine. We asked them to make judgments only on those queries that belong to their area of expertise, e.g., oncology, urology, etc. On average, each expert judged the expansion concepts for 15 queries. Thus, for each expansion method, we obtained 1600 expansion concepts classified as one of the four categories.

Figures 5 and 6 present a summary of the results from this human subject study. For the expansion concepts derived from each method, we summarized the results into a histogram. 2 Springer

The bins of this histogram are the four scales of relevancy. We note that 56.9% of the expansion concepts derived by the knowledge-based method are judged as either *relevant* or *somewhat relevant*, whereas only 38.8% of expansion concepts by statistical expansion are judged similarly. This represents a 46.6% improvement. This result validates that knowledge-based query expansion derives more relevant expansion concepts to the original query's scenario(s) than those by statistical expansion, and thus yields improved retrieval results for scenario-specific queries.

7 Conclusion

Scenario-specific queries represent a special type of query that is frequently used in medical free-text retrieval. In this research, we have proposed a knowledge-based query expansion

Scenario	Set of relevant semantic types by consulting experts (IDs only)
Differential diagnosis of a disease	T059, T060, T097, T121, T184, T046, T047, T048, T049, T191
Etiology of a disease	T004, T005, T006, T007, T009, T031, T073, T074, T075, T103, T104,
	T105, T106, T107, T108, T109, T110, T111, T112, T113, T114, T115,
	T116, T118, T119, T120, T121, T122, T123, T124, T125, T126, T127,
	T128, T129, T130, T131, T167, T168, T192, T053, T054, T055, T047,
	T048, T191, T049, T190, T019, T020, T037
Risk factors of a disease	T004, T005, T006, T007, T009, T031, T073, T074, T075, T103, T104,
	T105, T106, T107, T108, T109, T110, T111, T112, T113, T114, T115,
	T116, T118, T119, T120, T121, T122, T123, T124, T125, T126, T127,
	T128, T129, T130, T131, T167, T168, T192, T053, T054, T055, T047,
	T048, T191, T049, T190, T019, T020, T037
Complications of a	T033, T034, T184, T059, T060, T061, T047, T048, T190, T019, T020,
disease/medication	T054, T055, T080, T081
Pathophysiology of a disease	T062, T059, T039, T040, T041, T042, T043, T044, T045, T046, T047,
	T048, T191, T049, T050, T018, T021, T023, T024, T025, T026, T028,
	T190, T019, T020, T109, T110, T111, T112, T113, T114, T115, T116,
	T118, T119, T120, T121, T122, T123, T124, T125, T126, T127, T128,
	T129, T192, T033, T034, T184, T185, T086, T087, T088, T169, T022,
	T059
Prognosis of a disease	T033, T034, T184, T059, T060, T061, T047, T048, T190, T019, T020,
	T054, T055, T080, T081
Epidemiology of a disease	T083, T097, T098, T099, T100, T101, T102, T002, T003, T004, T005,
	T006, T007
Research of a disease	T062, T063, T109, T110, T111, T112, T113, T114, T115, T116, T118,
	T119, T123, T124, T125, T126, T127, T128, T129, T192, T085, T086,
	T087, T088, T004, T005, T006, T007
Organisms for a disease	T001, T002, T003, T004, T005, T006, T007
Criteria of medication	T033, T034, T184, T059, T060, T109, T110, T111, T112, T113, T114,
	T115, T116, T118, T119, T123, T124, T125, T126, T127, T128, T129,
	T192, T190, T019, T020
When to perform a medication	T059, T060, T033, T034, T184
Preventive healthcare for a type	T059, T053, T054, T055, T056, T064, T065, T124, T127, T129, T080,
of patient	T169

 Table 19
 The set of semantic types relevant to each scenario, results acquired by consulting medical experts

Scenario	Set of relevant semantic types appended during knowledge refinement	
Treatment of a disease	T093	
Diagnosis of a disease	T034, T123	
Prevention of a disease	N/A	
Differential diagnosis of a disease	T034, T123, T031, T082	
Etiology of a disease	T059	
Risk factors of a disease	T059, T034	
Complications of a disease/medication	N/A	
Pathophysiology of a disease	N/A	
Prognosis of a disease	T169, T025	
Epidemiology of a disease	N/A	
Research of a disease	N/A	
Organisms for a disease	N/A	
Criteria of medication	N/A	
When to perform a medication	T046, T047, T048, T049, T191, T023	
Preventive healthcare for a type of patient	T080, T169	

Table 20 The set or semantic types relevant to each scenario, acquired from knowledge refinement by exploring relevance judgements

method to improve the retrieval performance for such queries. We have made the following contributions:

- We have developed a methodology that exploits the knowledge structures in the UMLS Semantic Network and the UMLS Metathesaurus to identify concepts that are specifically related to the scenario(s) in the query. Appending such identified concepts to the query results in scenario-specific expansion.
- We have developed an efficient and effective methodology for knowledge acquisition to supplement and refine the knowledge source.
- We have performed extensive experimental evaluation of the retrieval performance of knowledge-based query expansion by comparing with that of statistical expansion. Our experimental studies reveal that:
 - Knowledge provided by UMLS is useful in creating scenario-specific query expansion, leading to over 5% of improvements over statistical expansion in the majority of cases studied. Such improvements are significant since statistical expansion outperforms the no-expansion method by at least 5% in our experimental setup.
 - Since knowledge-based expansion tends to expand less terms into the original query, boosting the weights of these terms is necessary to generate improvements over the statistical method.
 - Because the knowledge structures defined for different query scenarios exhibit different characteristics, the performance improvements of the knowledge-based expansion method differ for these scenarios.

The focus of this research is to support scenario-specific queries in the medical domain. Scenario-specific queries can appear in other domains as well. In extending our research to other domains, we note that the quality of domain knowledge is important to the performance of our method. In certain domains where such knowledge is not readily available, the success of our approach depends on the knowledge acquisition process which is resource-intensive. Springer This represents a limitation of our current approach in terms of extensibility across different domains, and is a worthy topic for future research.

Appendix: Knowledge acquisition results

We first consulted medical experts to acquire the set of semantic types relevant to a scenario that is previously undefined by UMLS (e.g., "etiology of disease"). Table 19 lists the acquisition results. Due to space limit, we only provide the ID of each semantic type. The definition can be found in the "SRDEF" table of UMLS. We further performed knowledge refinement through relevance judgements and present the refinement results in Table 20. The second column in the figure shows the additional semantic types added to the corresponding scenario from this step.

Acknowledgment This research is supported in part by NIC/NIH Grant #4442511-33780. We are grateful to Dr. Andrew Chen and Wei Liu from the UCLA School of Medicine for providing their domain knowledge during the knowledge acquisition task. We thank Dr. Blaine Kristo and his colleagues for their efforts in evaluating the relevancy of expansion terms. We also thank our colleagues in the UCLA Department of Radiology Sciences, Dr. Hooshang Kangarloo, Dr. Denise Aberle, and Dr. Suzie El-Saden, for stimulating discussions and insightful comments. Finally, we thank Nancy Wilczynski and Dr. Brian Haynes from the Health Information Research Unit (HIRU) at McMaster University for sharing their valuable dataset for our experimental verification of the effectiveness of the knowledge-based expansion methodology.

References

- Aho, A. V., & Corasick, M. J. (1975). Efficient string matching: An aid to bibliographic search. Communications of the ACM, 18(6), 330–340.
- Aronson, A. R. (2001). Effective mapping of biomedical text to the UMLS Metathesaurus: The MetaMap program. In *Proceedings of the AMIA Annual Symposium 2001* (pp. 17–21).
- Aronson, A. R., & Rindflesch, T. C. (1997). Query expansion using the UMLS. In Proceedings of AMIA Annual Symposium 1997 (pp. 485–489).
- Buckley, C., Salton, G., Allan, J., & Singhal, A. (1994). Automatic query expansion using SMART: TREC-3. In Proceedings of the Third Text REtrieval Conference (TREC-3) (pp. 69–80).
- Buckley, C., Singhal, A., Mitra, M., & Salton, G. (1995). New retrieval approaches using SMART: TREC-4. In Proceedings of the Fourth Text REtrieval Conference (TREC-4) (pp. 25–48).
- Callan, J. P., Croft, W. B., & Harding, S. M. (1992). The INQUERY retrieval system. In Proceedings of the DEXA'92 (pp. 78–83).
- Efthimiadis, E. N. (1996). Query expansion. Annual Review of Information Science and Technology, 31, 121–187.
- Efthimiadis, E. N., & Biron, P. (1993). UCLA-okapi at TREC-2: Query expansion experiments. In Proceedings of the Second Text REtrieval Conference (TREC-2) (pp. 279–290).
- Ely, J. W., Osheroff, J. A., Ebell, M. H., Bergus, G. R., Levy, B. T., & Chambliss, M. L. (1999). Analysis of questions asked by family doctors regarding patient care. *BMJ*, 319(7), 211–220.
- Ely, J. W., Osheroff, J. A., Gorman, P. N., Ebell, M. H., Chambliss, M. L., & Pifer, E. A. (2000). A taxonomy of generic clinical questions: Classification study. *BMJ*, 321(12), 429– 432.
- Guo, Y., Harkema, H., & Gaizauskas, R. (2004). Sheffield University and the tree 2004 genomics track: Query expansion using synonymous terms. In *Proceedings of the Thirteenth Text REtrieval Conference* (*TREC-13*) (pp. 753–757).
- Haynes, R., McKibbon, K., Walker, C., Ryan, N., Fitzgerald, D., & Ramsden, M. (1990). Online access to medline in clinical settings. *Annals of Internal Medicine*, 112, 78–84.
- Hersh, W., Buckley, C., Leone, T. J., & Hickam, D. (1994). OHSUMED: An interactive retrieval evaluation and new large test collection for research. In *Proceedings of the ACM SIGIR'94* (pp. 192–201).
- Hersh, W. H., Price, S., & Donohoe, L. (2000). Assessing thesaurus-based query expansion using the UMLS metahesaurus. In *Proceedings of the AMIA Annual Symposium 2000* (pp. 344–348).

- Hersh, W. R., Pentecost, J., & Hickam, D. H. (1996). A task-oriented approach to information retrieval evaluation. JASIS, 47(1), 50–56.
- Jing, Y., & Croft, W. B. (1994). An association thesaurus for information retrieval. In Proceedings of the RIAO'94 (pp. 146–160).
- Liu, Z., & Chu, W. W. (2006). Knowledge-based query expansion to support scenario-specific retrieval of medical free text. Technical Report #060019. Los Angeles, CA: Computer Science Department, UCLA, Retrieved from ftp://ftp.cs.ucla.edu/tech-report/2006-reports/060019.pdf.
- Lovins, J. B. (1968). Development of a stemming algorithm. Mechanical Translation and Computational Linguistics, 11(1), 11–31.
- Mitra, M., Singhal, A., & Buckley, C. (1998). Improving automatic query expansion. In Proceedings of the ACM SIGIR'98 (pp. 206–214).
- Montori, V. M., Wilczynski, N. L., Morgan, D., & Haynes, R. B. (2003). Systematic reviews: A cross-sectional study of location and citation counts. *BMC Medicine*, 1(2). Published online 2003 November 24. doi: 10.1186/1741-7015-1-2.
- National Library of Medicine. (2001). UMLS knowledge sources (12th ed.).
- Plovnick, R. M., & Zeng, Q. T. (2004). Reformulation of consumer health queries with professional terminology: A pilot study. *Journal of Medical Internet Research*, 6(3). Published online 2004 September 3. doi: 10.2196/jmir.6.3.e27.
- Qiu, Y., & Frei, H. P. (1993). Concept-based query expansion. In *Proceedings of the ACM SIGIR'93* (pp. 160–169).
- Robertson, S. E., Walker, S., Jones, S., Hancock-Beaulieu, M. M., & Gatford, M. (1994). Okapi at TREC-3. In Proceedings of the Third Text REtrieval Conference (TREC-3) (pp. 109–126).
- Rocchio, J. J. (1971). The SMART Retrieval System—Experiments in automatic document processing, chapter Relevance feedback in information retrieval. Englewood Cliffs, NJ: Prentice-Hall.
- Salton, G., & Buckley, C. (1988). Term weighting approaches in automatic text retrieval. Information Processing and Management, 24(5), 513–523.
- Salton, G., & Buckley, C. (1990). Improving retrieval performance by relevance feedback. Journal of the American Society for Information Science, 41, 288–297.
- Salton, G., & McGill, M. J. (1983). Introduction to modern information retrieval. New York: McGraw-Hill.
- Srinivasan, P. (1996). Query expansion and MEDLINE. Information Processing and Management, 32(4), 431–443.
- Tse, T., & Soergel, D. (2003). Exploring medical expressions used by consumers and the media: An emerging view of consumer health vocabularies. In *Proceedings of AMIA Annual Symposium 2003* (pp. 674–678).
- Voorhees, E. M. (1993). On expanding query vectors with lexically related words. In *Proceedings of the TREC-2* (pp. 223–232).
- Voorhees, E. M. (1994). Query expansion using lexical-semantic relations. In Proceedings of the ACM SIGIR'94 (pp. 61–69).
- Wilczynski, N. L., & Haynes, R. B. (2003). Developing optimal search strategies for detecting sound clinically sound causation studies in MEDLINE. In *Proceedings of AMIA Annual Symposium 2003* (pp. 719–723).
- Wilczynski, N. L., McKibbon, K. A., & Haynes, R. B. (2001). Enhancing retrieval of best evidence for health care from bibliographic databases: calibration of the hand search of the literature. *International Journal* of Medical Informatics, 10(1), 390–393.
- Wong, N. L., Wilczyski, N. L., Haynes, R. B., & Ramkissoonsingh, R. (2003). Developing optimal search strategies for detecting sound clinical prediction studies in MEDLINE. In *Proceedings of AMIA Annual* Symp 2003 (pp. 728–732).
- Xu, J., & Croft, W. B. (1996). Query expansion using local and global document analysis. In Proceedings of the ACM SIGIR'96 (pp. 4–11).
- Zeng, Q., Kogan, S., Ash, N., Greenes, R. A., & Boxwala, A. A. (2002). Characteristics of consumer terminology for health information retrieval. *Methods in Information in Medicine*, 41(4), 289–298.
- Zou, Q., Chu, W. W., Morioka, C., Leazer, G. H., & Kangarloo, H. (2003). IndexFinder: A method of extracting key concepts from clinincal texts for indexing. In *Proceedings of the AMIA Annual Symposium* 2003 (pp. 763–767).